Charting for

# **Example plc**

Generated on

05 Jun 2016

With latest results

Interim Results: 30 Jun 2016

Company Information

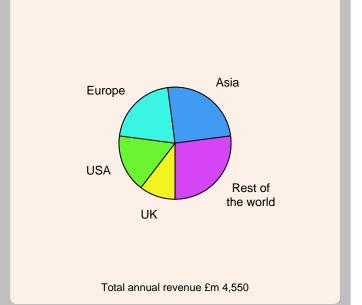


LSE sector: **Example sector** 

Market cap: £m 10,000

Main business: Example business

Group website: exampleplcwebsite



Group Revenue

#### Contents

Page 11

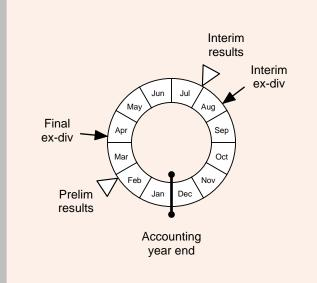
Page 12

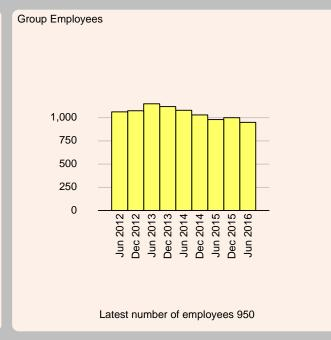
Page 1	Front Page
Page 2	Trading Names
Page 3	Balance Sheet
Page 4	Trading Performance
Page 5	Group Performance
Page 6	Analysis by Business
Page 7	Analysis by Geography
Page 8	Events Timeline
Page 9	Definitions for Balance Sheet
Page 10	Definitions for Performance

Share Price and Dividends

Share Price and Divs (logarithmic)

Company Calendar





#### **Example trading name 1**

Example trading activity 1 (UK) examplewebsite1

#### **Example trading name 2**

Example trading activity 2 (USA) examplewebsite2

#### **Example trading name 3**

Example trading activity 3 (France) examplewebsite3

#### **Example trading name 4**

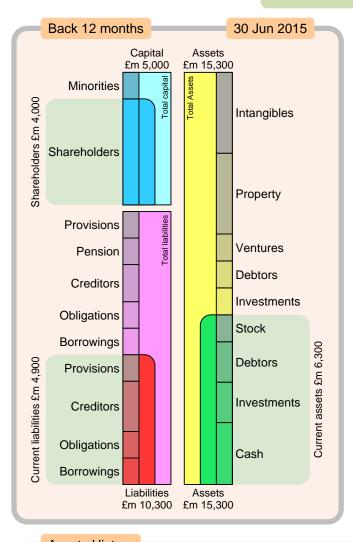
Example trading activity 4 (Germany) examplewebsite4

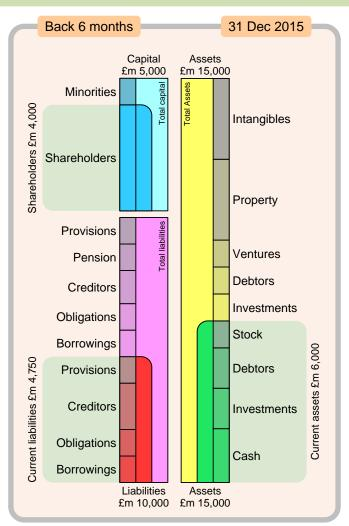
### **Example trading name 5**

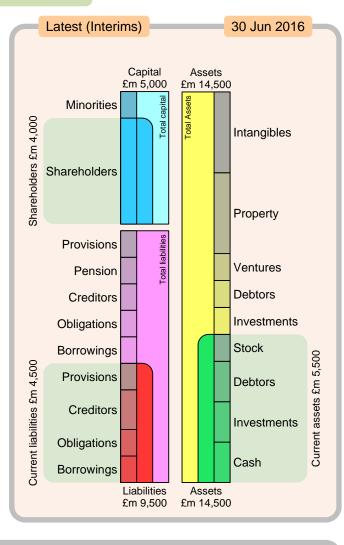
Example trading activity 5 (Australia) examplewebsite5

#### Popular brands

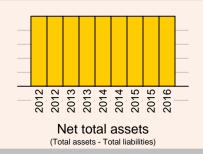
- Brand name 1 (Product description 1)
- Brand name 2 (Product description 2)
- Brand name 3 (Product description 3)
- Brand name 4 (Product description 4)
- Brand name 5 (Product description 5)





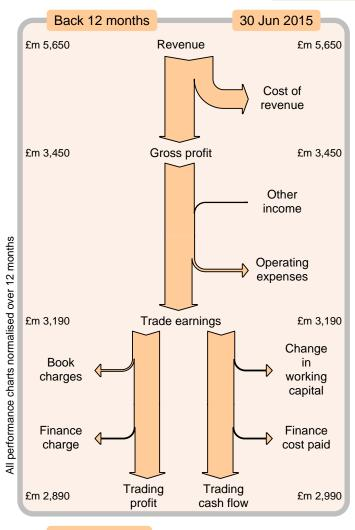


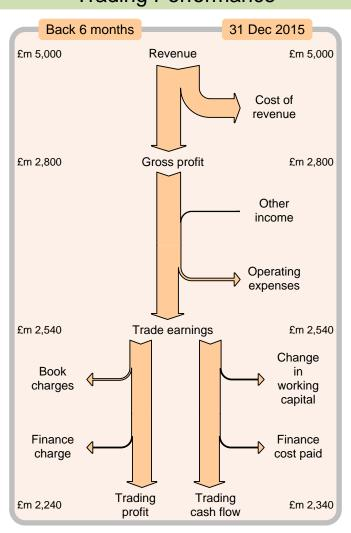


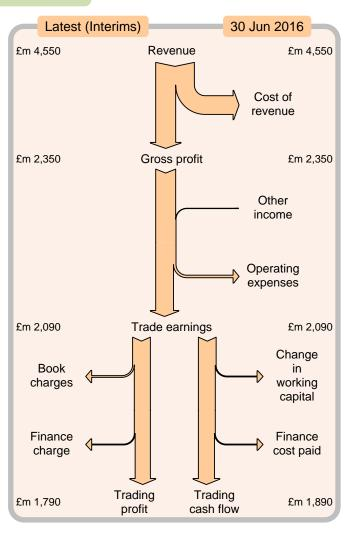




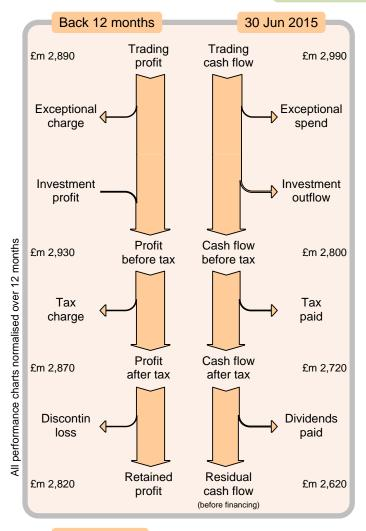
2015 2016

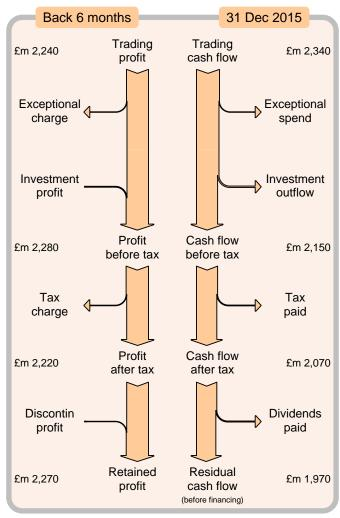


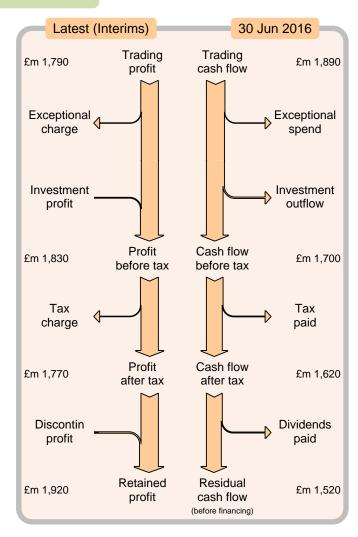




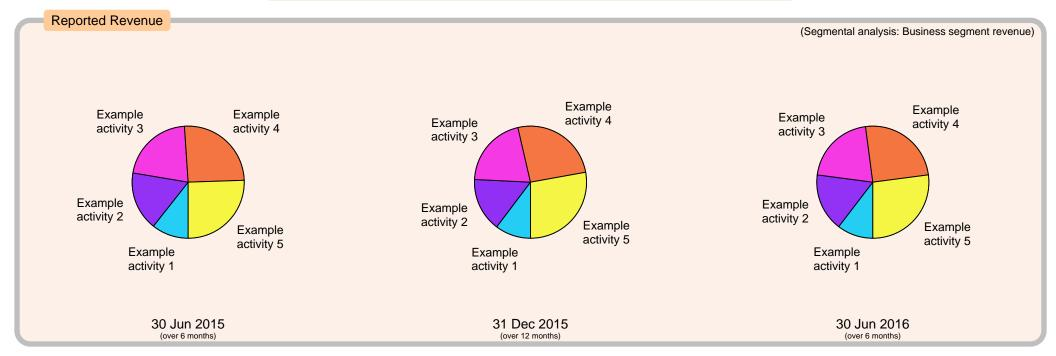


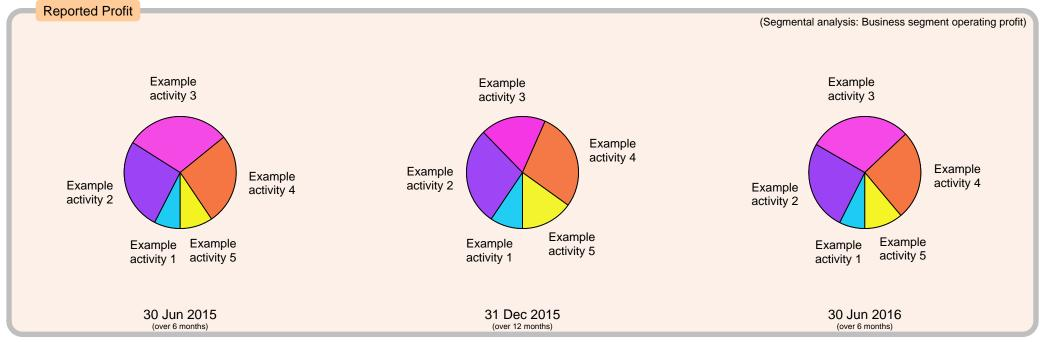




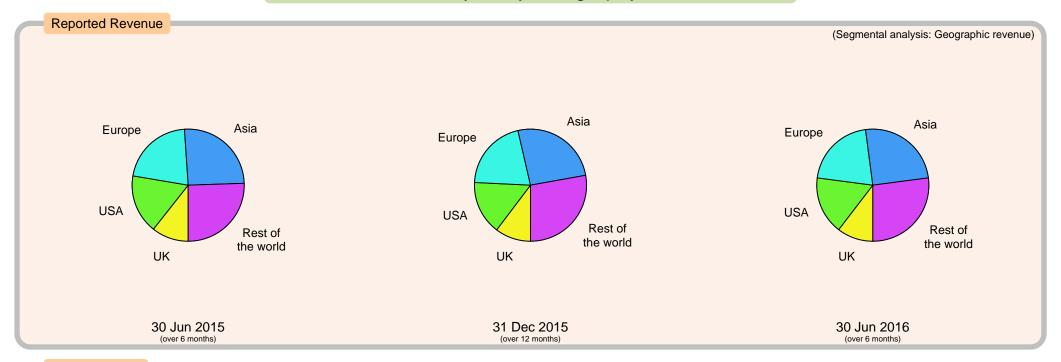


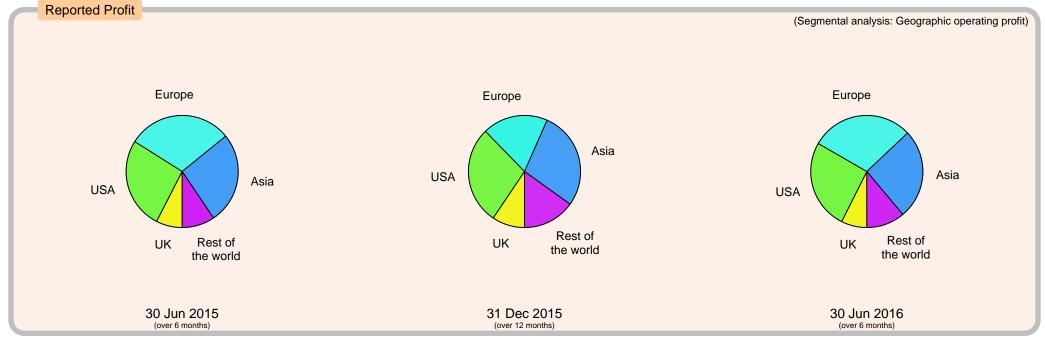


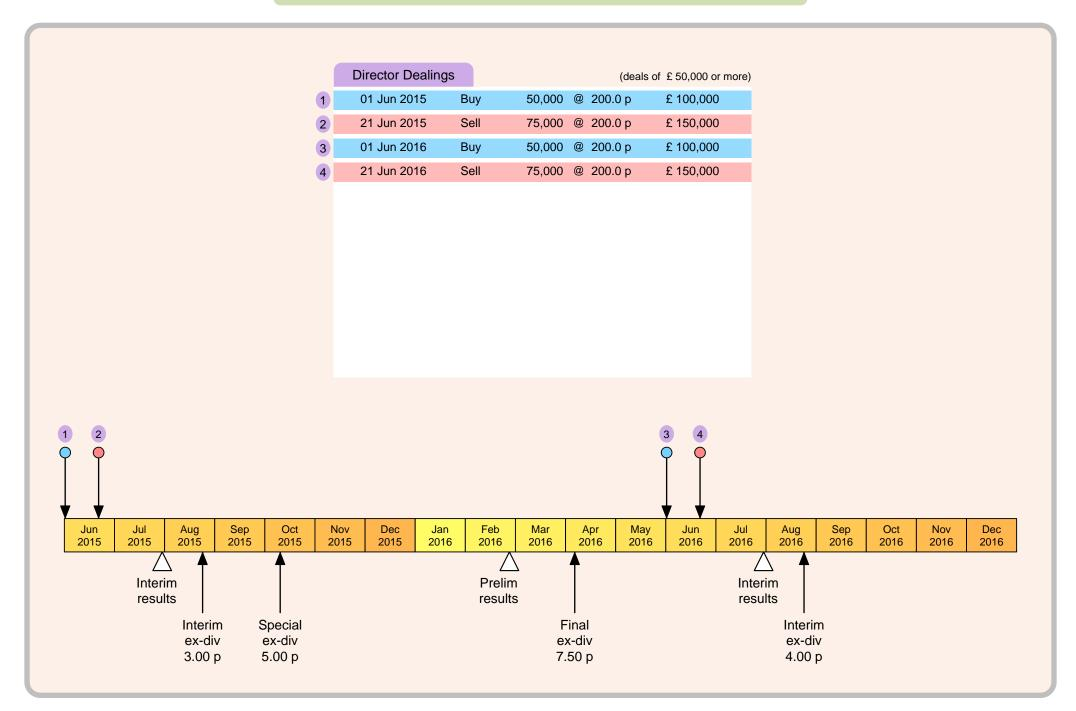




# Analysis by Geography







#### **Definitions for Balance Sheet**

Grouping of reported items for Balance Sheet charts Symbol '?' shown on charts for estimated values due to missing reported data Equity attributable to owners of the parent Shareholders Minorities Non-controlling interests Non-current Long-term provisions provisions Pension Retirement benefit obligations obligations Non-current Long-term trade and other payables creditors Non-current Property lease obligations obligations Non-current Long-term loans borrowings Current Short-term provisions provisions Current creditors Current Derivative financial instruments obligations

Short-term loans

Intangibles Other intangible assets Property, plant and equipment Property Ventures Long-term trade and other receivables Non-current debtors Deferred tax assets Investment property Non-current investments Other long-term investments Stock Inventories Current Trade and other receivables debtors Current Derivative financial instruments investments Cash and cash equivalents Cash

Example definitions for building Balance Sheet charts

Current

borrowings

### **Definitions for Performance**

Cost of

revenue

Grouping of reported items for Performance charts Symbol '?' shown on charts for estimated values due to missing reported data Revenue Revenue Other Other income income Depreciation of fixed assets Book Amortisation of intangible assets charges Gain/loss on foreign currency exchange Pension scheme charges Finance Interest payable charge Exceptional Restructuring charge charge Impairment of goodwill Interest receivable Share of results of associates Investment profit Gain on sale or re-valuation of investments Impairment or write-off of investments Tax charge Tax payable

Profit/loss from discontinued operations

Operating Administration expenses Marketing Change in inventories Change in Change in receivables working capital Change in payables Payments to pension scheme Finance Interest paid cost paid Exceptional Restructuring spend net spend Interest received Investment Dividends from associates = net inflow Net cash used in investing activities Tax paid Tax paid Dividends Dividends paid to shareholders Dividends paid to non-controlling interests paid

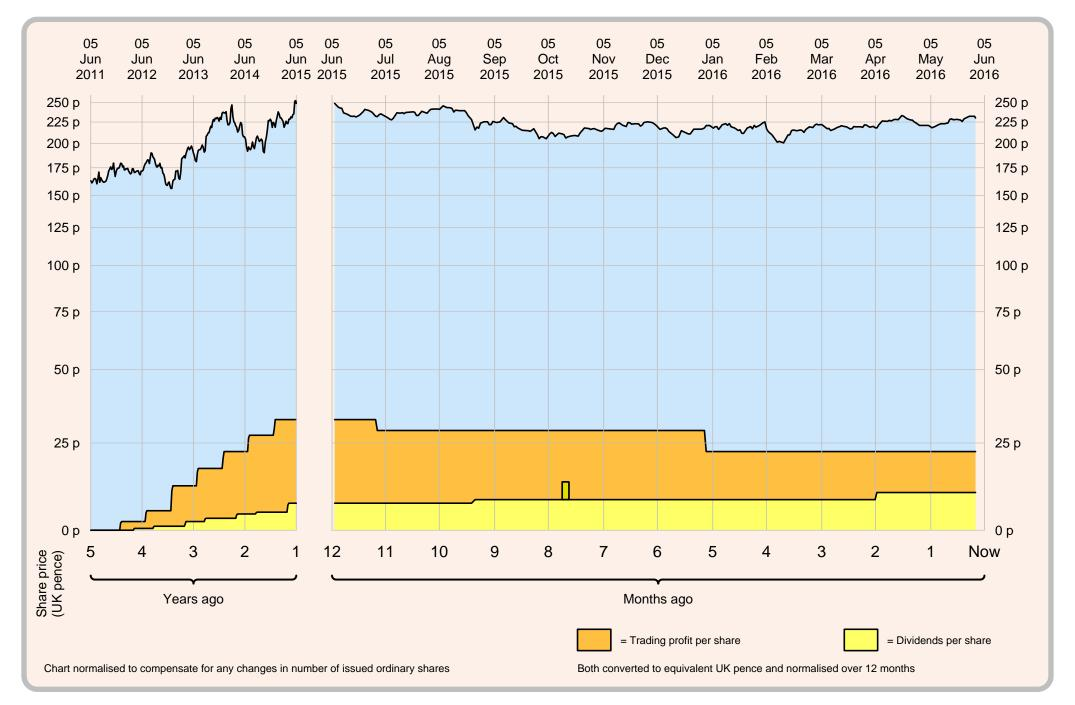
Cost of sales

Example definitions for building Performance charts

Discontinued

profit

#### Share Price and Dividends



## Share Price and Divs (logarithmic)

